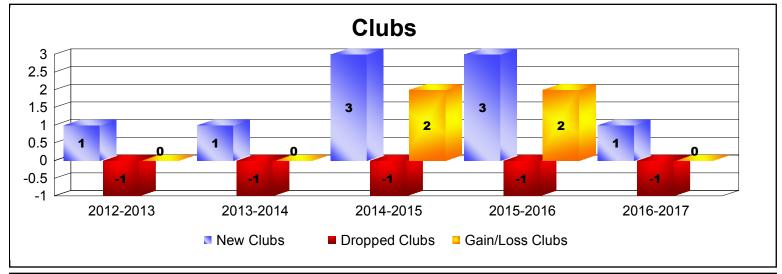
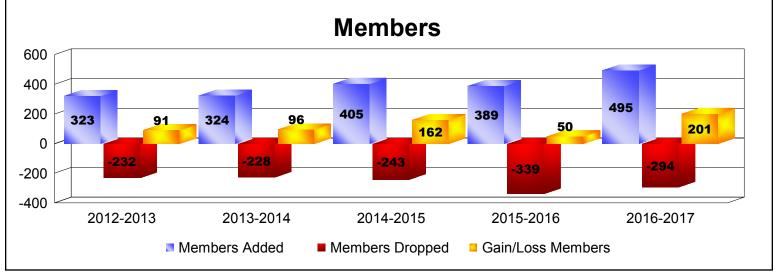
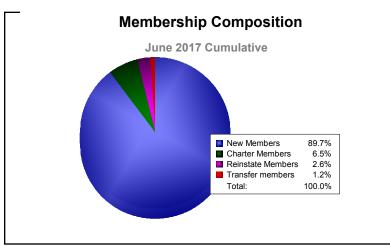
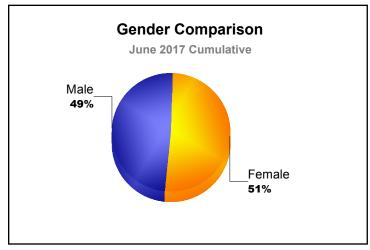
District LD 8 As of June 2017 Cumulative

Year	New Clubs	Dropped Clubs	Gain/ Loss Clubs	New Members	Charter Members	Reinstate Members	Transfer Members	Total Member Added	Total Members Dropped	Gain/ Loss Members
2012-2013	1	-1	0	315	1	3	4	323	-232	91
2013-2014	1	-1	0	280	32	12	0	324	-228	96
2014-2015	3	-1	2	311	78	12	4	405	-243	162
2015-2016	3	-1	2	309	76	2	2	389	-339	50
2016-2017	1	-1	0	444	32	13	6	495	-294	201
Average	2	-1	1	332	44	8	3	387	-267	120









MBR0065 Page 1 of 1 7/21/2017 12:49:12PM